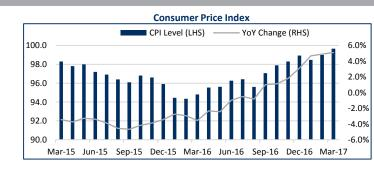
# Economics Research – Lebanon Inflation Watch – March 2017

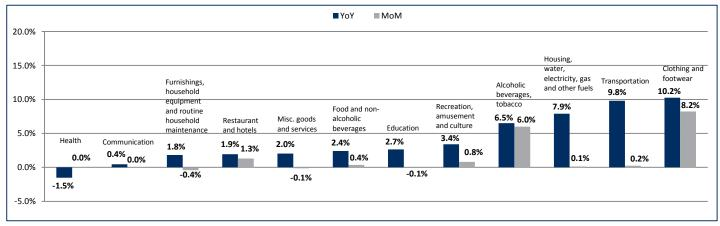
# LEBANON'S CONSUMER PRICE INDEX (CPI) up +5.1% YoY in March 2017:

Lebanon's Consumer Price Index up +5.1% YoY to 99.66 in March 2017 from 94.81 in March 2016 and +0.7% MoM from 99.00 in February 2017 (according to a revised version from CAS). The biggest drivers YoY were housing, water, electricity, gas and other fuels which increased +7.9% (+0.1% MoM), transportation which increased +9.8% (+0.2% MoM), clothing and footwear which increased +10.2% (+8.2% MoM) and health which decreased -1.5% (flat MoM).

According to the IMF, inflation in Lebanon was +4.8% in 2013, +1.8% in 2014, -3.7% in 2015 and estimated at -0.8% in 2016 and +2.6% in 2017 (using average consumer prices).



# Change in CPI Components: March 2017



## MONEY SUPPLY IN LEBANON

M3 increased +8.4% YoY and +0.7% MoM to LBP 201,755 billion (USD 133.8 billion) in February 2017. M3, a benchmark for broad money, is the sum of currency in circulation, sight and time deposits in Lebanese pounds and deposits in foreign currencies and other financial liabilities. Net foreign assets were up +7.4% YoY (+2.3% MoM), net claims on public sector were up +5.6% YoY (+0.2% MoM) and claims on private sector were up +5.7% YoY (+0.4% MoM).

# CRUDE OIL SPOT PRICE

WTI Cushing spot price rose +32.0% YoY yet decreased -6.3% to \$50.60 per barrel in March 2017. The WTI spot price measures the price of West Texas Intermediate oil on world markets. Brent spot price increased +33.4% YoY yet was down -5.0% MoM to \$52.83 per barrel. Oil prices ended the month lower on oversupply concerns following record-high US crude inventories as well as higher US oil rig count, despite IEA report estimating an oil market deficit in H1 2017 should OPEC and non-OPEC members comply with production levels agreed in November 2016.

## UN FOOD PRICE INDEX

UN Food Price Index rose +13.4% YoY in March 2017 to 170.96 from 150.77 in March 2016 yet decreased -2.8% from its February value. The UN Food Price Index measures the price of global food staples. The price of dairy was up +45.7% YoY (-2.3% MoM) followed by the price of sugar up +17.1% (-10.9% MoM), meat up +11.9% (+0.7% MoM), vegetable oils up +4.9% (-6.2% MoM) and cereals up +0.1% (-1.8% MoM).

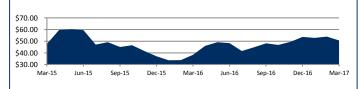
## US DOLLAR INDEX

US Dollar Index was up +6.1% YoY yet decreased -0.8% MoM to \$100.35 in March 2017. The US Dollar Index measures the value of the US Dollar against a basket of the world's most widely held currencies. The US Dollar Index declined in March following US Fed decision to raise interest rates while rate hike outlook for 2017 was perceived as dovish. Concerns over US President Trump's ability to deliver campaign promises following health care reform setback and softer US macro data also weighed on US dollar.

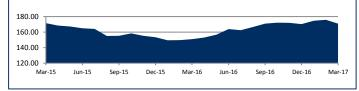
Money Supply in Lebanon (Billion LBP)



#### Crude Oil Spot Price (Dollars per Barrel)



#### **UN Food Price Index**









### Contacts

Head of Research: Nadim Kabbara, CFA n.kabbara@ffaprivatebank.com	+961 1 985195
Analyst: Anna Maria Chaaraoui a.chaaraoui@ffaprivatebank.com	+961 1 985195
Analyst: Nadine Mezher n.mezher@ffaprivatebank.com	+961 1 985195
Sales and Trading, FFA Private Bank (Beirut) +961 1 985225	
Sales and Trading, FFA Dubai Itd (DIFC) +971 4 3230300	

## FFA Private Bank s.a.l.

One FFA Gate - Marfaa 128 - Foch Street Beirut Central District PO Box 90-1283 - Beirut - Lebanon Tel: +961.1.985 195 Fax: +961.1.985 193 http://www.ffaprivatebank.com

# FFA Dubai Ltd

Building 5 – Office 410 Gate Precinct Dubai International Financial Centre (DIFC) PO Box 506567 - Dubai - UAE Tel: +971.4.363 74 70 Fax: +971.4.363 74 71 http://www.ffadubai.com

#### Disclaimer

This document has been issued by FFA Private Bank ("FFA") for informational purposes only. It does not constitute an offer or a solicitation to buy or sell the securities mentioned or to participate in any particular trading or investment strategy. Although the information herein is believed to be reliable and has been obtained from sources believed to be reliable, FFA makes no guarantee or warranty to the accuracy and thoroughness of the information mentioned and accepts no responsibility or liability for damages incurred as a result of opinions formed and decisions made based on information or opinions presented in this document. FFA makes reasonable efforts to provide accurate information and projections. However, certain statements in this document may constitute forward-looking statements or statements which may be deemed or construed to be forward-looking statements. These forward-looking statements involve, and are subject to known and unknown risks, uncertainties and other factors which could cause the actual results, performance (financial or operating) or achievements to differ from the future results, performance (financial or operating) or achievements to differ from the future results, performance (financial or operating) or achievements discussed in this document may not be suitable for all investors and their decisions. Investment transactions can lead to losses as a result of price fluctuations and other factors. One should therefore consider the appropriateness of the information provided herein in light of his own objectives, financial situation or needs before acting on the information. Opinions, estimates and projections expressed herein constitute the appropriateness of the information provided herein in light of his own objectives, financial situation or needs before acting on the information. Opinions, estimates and projections expressed herein constitute the appropriateness of the information provided herein in light of the author as of the date of this document. They are subject to chan